"Cosmics" Data December 2005

G.Gaycken

Laboratoire Leprince-Ringuet - Polytechnique

Calice ECAL Meeting, 6 March 2006

Outline

- 1 Summary of cosmics run January 2006
- 2 First results of cosmics run February 2006

Cosmics Test Setup

- Cosmics Test December 2005/January 2006:

Cosmics Test Setup

G.Gaycken

■ Cosmics Test December 2005/January 2006:

- 16 ECAL Layers on top of 4 HCAL layers.
- Regulator boards for low voltage lines.
- New low voltage power supplies.
- Slow control for power supplies.

- ECAL connected to prototype CRCs.
- DAQ was not ready for combined test.
 - Trigger distribution problem
 - ightarrow signal in one or the other half of the detector.
 - bugs/features in DAQ control program

- Leakage current raised above threshold for ~ 1 PCB (which?)
 → slow control switched ECAL off after a few days.
- One new PCB was not connected (was considered to be responsible for high leakage currents.)
- Two PCBs connected to broken FEs

- ECAL connected to prototype CRCs.
- DAQ was not ready for combined test.
 - Trigger distribution problem
 - bugs/features in DAQ control program

G.Gavcken

- ECAL connected to prototype CRCs.
- DAQ was not ready for combined test.
 - Trigger distribution problem
 - \rightarrow signal in one or the other half of the detector.
 - bugs/features in DAQ control program
- Leakage current raised above threshold for ~ 1 PCB (which?)

G.Gavcken

- ECAL connected to prototype CRCs.
- DAQ was not ready for combined test.
 - Trigger distribution problem
 - \rightarrow signal in one or the other half of the detector.
 - bugs/features in DAQ control program
 - \rightarrow calibration chip was on but with $\sim 0\,\mathrm{V}$.
 - \rightarrow mostly pedestal data.
- lacktriangle Leakage current raised above threshold for ~ 1 PCB (which?)
 - → slow control switched ECAL off after a few days.
- One new PCB was not connected (was considered to be responsible for high leakage currents.)
- Two PCBs connected to broken FEs

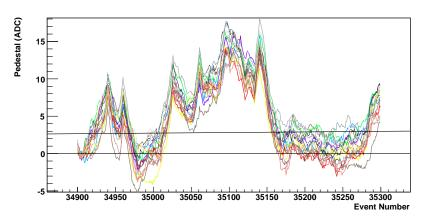
- ECAL connected to prototype CRCs.
- DAQ was not ready for combined test.
 - Trigger distribution problem
 - \rightarrow signal in one or the other half of the detector.
 - bugs/features in DAQ control program
 - ightarrow calibration chip was on but with $\sim 0\,\mathrm{V}$.
 - \rightarrow mostly pedestal data.
- Leakage current raised above threshold for ~ 1 PCB (which?)
 - → slow control switched ECAL off after a few days.
- One new PCB was not connected (was considered to be responsible for high leakage currents.)
- Two PCBs connected to broken FEs.

- ECAL connected to prototype CRCs.
- DAQ was not ready for combined test.
 - Trigger distribution problem
 - \rightarrow signal in one or the other half of the detector.
 - bugs/features in DAQ control program
 - ightarrow calibration chip was on but with $\sim 0\,\mathrm{V}$.
 - \rightarrow mostly pedestal data.
- lacktriangle Leakage current raised above threshold for ~ 1 PCB (which?)
 - \rightarrow slow control switched ECAL off after a few days.
- One new PCB was not connected (was considered to be responsible for high leakage currents.)
- Two PCBs connected to broken FEs.

- ECAL connected to prototype CRCs.
- DAQ was not ready for combined test.
 - Trigger distribution problem
 - \rightarrow signal in one or the other half of the detector.
 - bugs/features in DAQ control program
 - ightarrow calibration chip was on but with $\sim 0\,\mathrm{V}$.
 - → mostly pedestal data.
- Leakage current raised above threshold for ~ 1 PCB (which?)
 - \rightarrow slow control switched ECAL off after a few days.
- One new PCB was not connected (was considered to be responsible for high leakage currents.)
- Two PCBs connected to broken FEs.

- ECAL connected to prototype CRCs.
- DAQ was not ready for combined test.
 - Trigger distribution problem
 - → signal in one or the other half of the detector.
 - bugs/features in DAQ control program
 - ightarrow calibration chip was on but with $\sim 0\,\mathrm{V}$.
 - \rightarrow mostly pedestal data.
- Leakage current raised above threshold for ~ 1 PCB (which?)
 - \rightarrow slow control switched ECAL off after a few days.
- One new PCB was not connected (was considered to be responsible for high leakage currents.)
- Two PCBs connected to broken FEs.

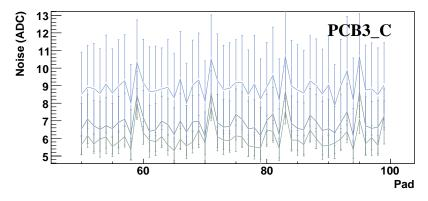
Pedestals - Cosmics 12/2005 - 01/2006



one readout chip, 5 events per second

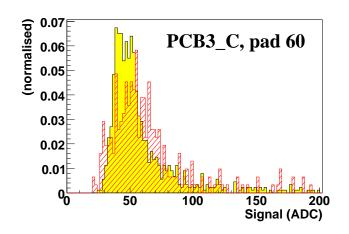
G.Gaycken

Noise - Cosmics 12/2005 - 01/2006

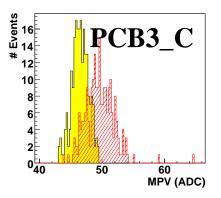


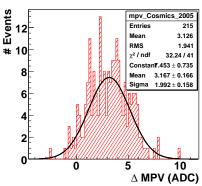
Noise of old and new cosmics runs. (December 2004/January 2005 and December 2005)

Mip Signal



Mip MPV Shift





- The regulator boards were noise sources. (→Removed)
- PCB controlling was sub-optimal. (—Read exactly 18 samples /chip.)
- One cable introduced noise
- Some contacts were bad: cable PCB / cable Crc

- The regulator boards were noise sources. (→Removed)
- PCB controlling was sub-optimal. (→Read exactly 18
- One cable introduced noise. (→Replaced
- Some contacts were bad: cable PCB / cable Crc.

Calice ECAL Meeting, 6 March 2006

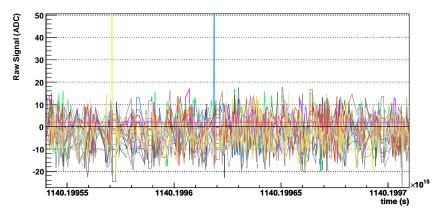
G.Gaycken

- The regulator boards were noise sources. (→Removed)
- PCB controlling was sub-optimal. (→Read exactly 18 samples/chip.)
- One cable introduced noise. (→Replaced.)
- Some contacts were bad: cable PCB / cable Crc.

- The regulator boards were noise sources. (→Removed)
- PCB controlling was sub-optimal. (→Read exactly 18 samples/chip.)
- One cable introduced noise. (→Replaced.)
- Some contacts were bad: cable PCB / cable Crc. (→Reconnected.)

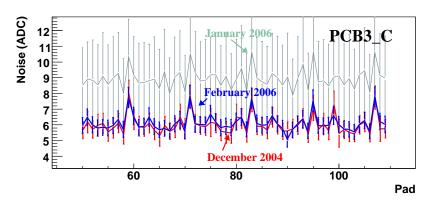
- The regulator boards were noise sources. (→Removed)
- PCB controlling was sub-optimal. (→Read exactly 18 samples/chip.)
- One cable introduced noise. (→Replaced.)
- Some contacts were bad: cable PCB / cable Crc. (→Reconnected.)

Pedestals - Cosmics February 2006



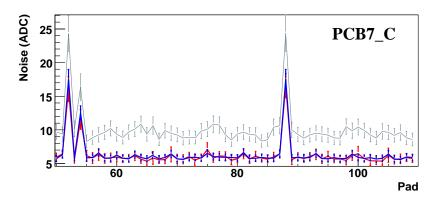
one readout chip, ADC minus mean of first 20 events.

Noise - Cosmics February 2006

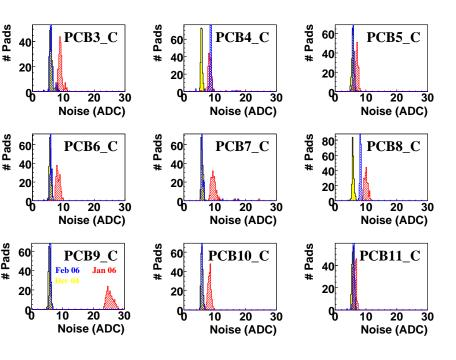


Noise of old, previous and new cosmics runs. (December 2004, January 2006 and February 2006)

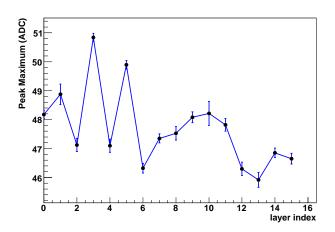
Noise - Cosmics February 2006



Noise of old, previous and new cosmics runs. (December 2004, January 2006 and February 2006)



Signal – Cosmics February 2006



Gaussian fit to peak position.

(Maximum is shifted by Noise from Landau MPV \pm 2ADC)

Summary

- Sub optimal PCB control \rightarrow unstable pedestals.
- Noise back to normal level.

 Due to removal of regulators, correct PCB control
- Gain compatible to Cosmics 2004?.

Summary

- Sub optimal PCB control → unstable pedestals. Solved.
- Noise back to normal level.
 Due to removal of regulators, correct PCB control.
- Gain compatible to Cosmics 2004?.

Summary

- Sub optimal PCB control → unstable pedestals. Solved.
- Noise back to normal level.
 Due to removal of regulators, correct PCB control.
- Gain compatible to Cosmics 2004?.



Mip Selection

G.Gaycken

- (to take higher noise into account.)
- \blacksquare 3 < hits < 10 with < 20 mm distance.
- $\sum_{i} S_{i} > 120 ADC$.